DESCRIPTION

The PT16512 is 1/4 duty general-purpose LCD driver that can be used for frequency display in electronic tuners under the control of a microcontroller. The PT16512 can drive an LCD with up to 208 segments directly. The PT16512 can also control up to 8 general-purpose output ports.

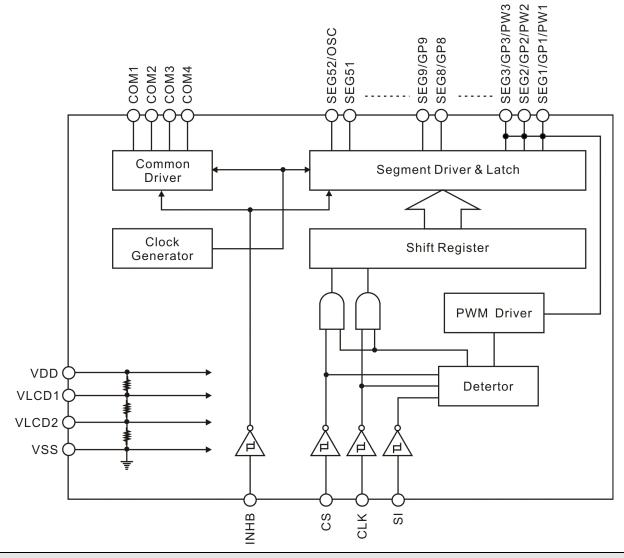
APPLICATION

· Electronic equipment with LCD Display

FEATURES

- Switching between 1/2 bias and 1/3 bias drive techniques under serial data control.
- Up to 208 segments for 1/4 duty drive can be displayed.
- Serial data control of switching between the segment output port and the general-purpose output port functions.
- Serial data control of frame frequency for common and segment output waveforms.
- High generality, since display data is displayed directly without decoder intervention.
- Built-in OSC circuit
- The INHB pin can force the display to the off state.
- Programmable PWM signal output pins
- AEC-Q100 Grade2 Complaint for Automotive Applications

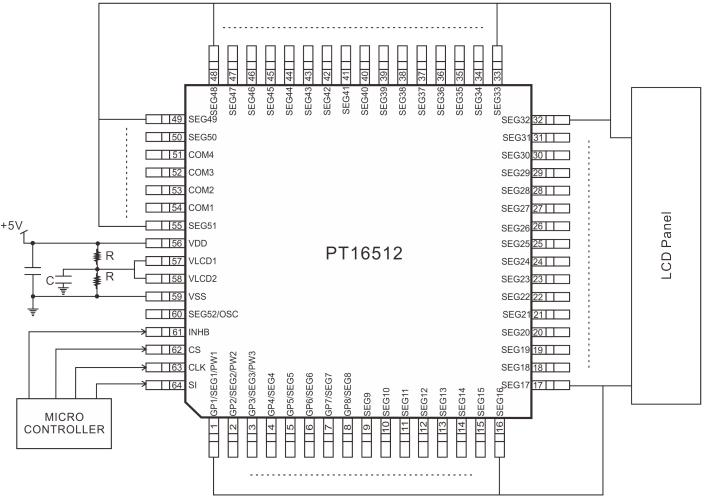
BLOCK DIAGRAM





APPLICATION CIRCUIT 1

1/2 BIAS



Notes:

1.10K Ω >R>1K Ω

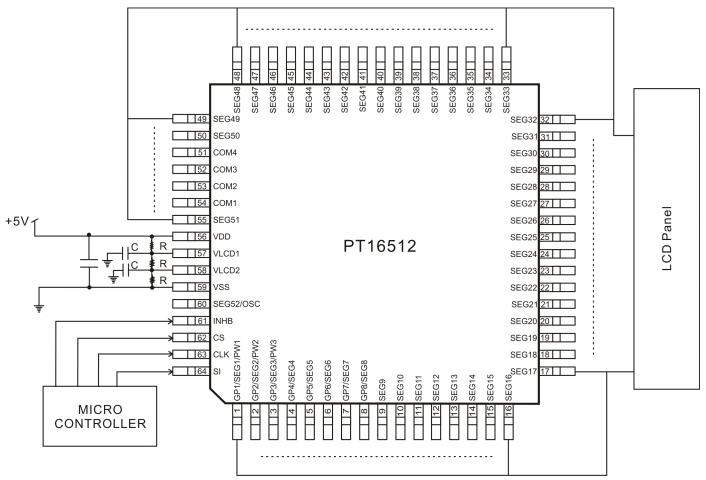
2.C>0.047µF

3. The resistance value must be decided by the LCD panel size.



APPLICATION CIRCUIT 2

1/3 BIAS




Notes:

- $1.10 \text{K}\Omega > R > 1 \text{K}\Omega$
- 2.C>0.047µF
- 3. The resistance value must be decided by the LCD panel size.

ORDER INFORMATION

Valid Part Number	Package Type	Top Code
PT16512-LQ	64 Pins, LQFP	PT16512-LQ

PIN CONFIGURATION





PIN DESCRIPTION

Pin Name	I/O	Active	Handling when unused	Function	Pin No.
SEG1/GP1PW1 to SEG3/GP3/PW3	0	-	Segment outputs for displaying the display data transferred by serial data input. The pins SEG1/GP1/PW1 to SEG8/GP8		1 to 3
SEG4/GP4to SEG8/GP8 SEG9 to SEG51	0		Open	can be used as general-purpose output ports when set up by the control data.	4 to 8 9 to 50, 55
COM1 to COM4	0	-	Open	Common driver outputs. The frame frequency is fo Hz.	51 to 54
VDD	1	-	-	Logic block power supply. Provide a voltage in the range 4.5 to 6.0V.	56
VLCD1	I	-	Open	LCD drive 2/3 bias voltage (middle level) supply. It is possible to supply the 2/3 V_{DD} voltage to this pin externally. This pin must be shorted to V_{LCD2} if 1/2 bias is used.	57
VLCD2	I	-	Open	LCD drive 1/3 bias voltage (middle level) supply. It is possible to supply the 1/3 V_{DD} voltage to this pin externally. This pin must be shorted to V_{LCD1} if 1/2 bias is used.	58
VSS	-	-	-	Ground pin. Connect to ground.	59
SEG52/OSC	I/O	-	VDD	Segment outputs for displaying the display data transferred by serial data input. The pin SEG52/OSC can be used external frequency input pin when set up by the control data.	60
INHB	I	L	GND	Display off control input INHB=low (Vss)off SEG1/GP1/PW1 to SEG8/GP8=low (Vss) (These pins are forcibly set to the segment output port function and fixed at the Vss level) SEG9 to SEG52=low (Vss) COM1 to COM4=low (Vss) INHB=high (VDD)on Note that serial data transfers can be performed when the display is forced off by this pin.	61
CS	ı	Н		Serial data transfer inputs. These pins are connected to the	62
CLK	I		GND	control microprocessor. CS: Chip select	63
SI	I	-		CLK: Synchronization clock SI: Transfer data	64



IMPORTANT NOTICE

Princeton Technology Corporation (PTC) reserves the right to make corrections, modifications, enhancements, improvements, and other changes to its products and to discontinue any product without notice at any time. PTC cannot assume responsibility for use of any circuitry other than circuitry entirely embodied in a PTC product. No circuit patent licenses are implied.

Princeton Technology Corp. 2F, 233-1, Baociao Road, Sindian Dist., New Taipei City 23145, Taiwan

Tel: 886-2-66296288 Fax: 886-2-29174598 http://www.princeton.com.tw