PT6590 Multifunction LCD Segment Drivers

FEATURES

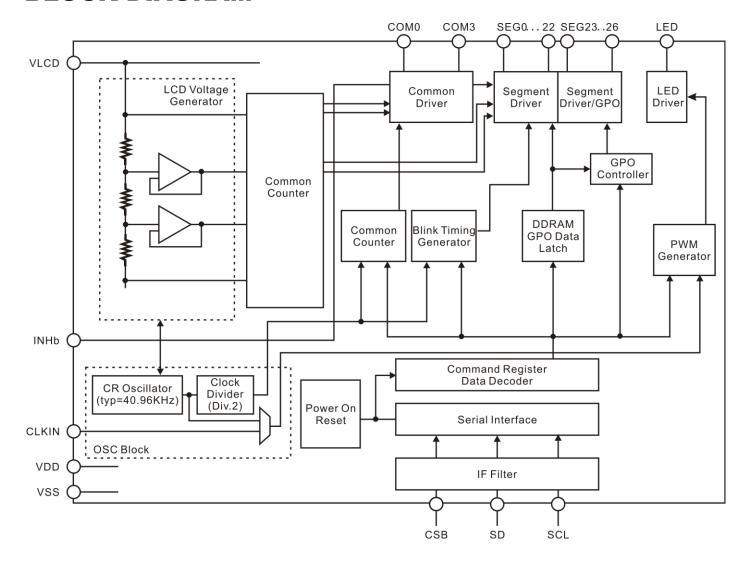
- LCD drive output: Common output: 4, Segment output: 27
- Integrated Display data RAM (DDRAM): RAM: 27x4 =108bit
- 3-wire Serial interface (SD, SCL, CSB)
- Integrated Oscillator circuit
- Integrated LCD Voltage generator circuit
- Support: 1/3 Bias, 1/3 or 1/4 Duty
- Support: 1/1 Bias, 1/1Duty (Static Driving)
- Integrated buffer amp
- Support separate power supply for Logic (VDD) and LCD (VLCD)
- Integrated LED driver circuit
- Segment output mode/GPO output mode selectable

- Support PWM generation from external clock or internal clock (resolution: 8bit)
- Low power consumption
- Support standby mode
- Integrated Power-On-Reset circuit (POR)
- No external components
- Support Blink function (Blink frequency 1.6, 2.0, 2.6, 4.0Hz selectable)
- Operating power supply: 1.8 ~ 3.6V
- LCD drive power supply: 2.7 ~ 5.5V

APPLICATIONS

- Telephone, FAX, Portable equipment (POS, ECR, PDA etc.)
- DSC, DVC, Car audio, Home electrical appliance, Meter equipment etc.

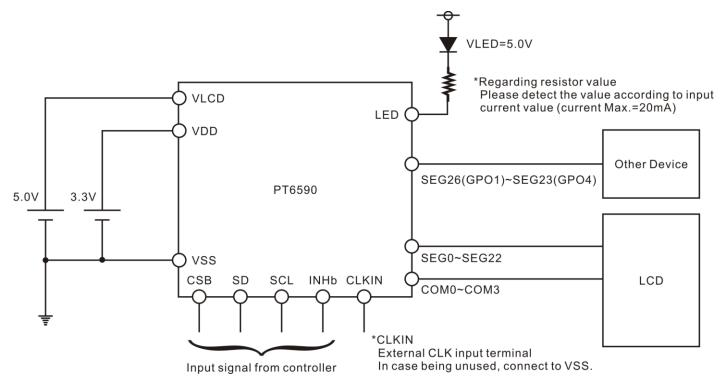
BLOCK DIAGRAM



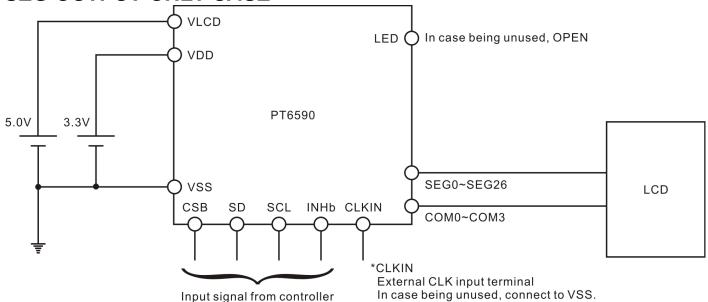


APPLICATION CIRCUIT

LED/GPO USING CASE



SEG OUTPUT ONLY CASE



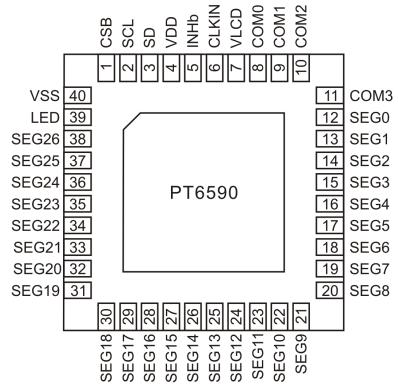
V1.1 2 January 2013



ORDER INFORMATION

Valid Part Number	Package Type	Top Code
PT6590	40 Pins, QFN	PT6590

PIN CONFIGURATION



Bottom View

PIN DESCRIPTION

Pin Name	I/O	Unused case	Description	Pin No.
CSB	I	-	Chip select: "L" active	1
SCL	ı	-	Serial data transfer clock	2
SD	I	-	Input serial data	3
VDD	-	-	Power supply for LOGIC	4
INHb	I	VDD	Display turning on/off select terminal H: turning on display, L: turning off display INHb="L": All SEG/COM terminal: output VSS level GPO terminal: output VSS level LED drive terminal: output Hi-Z	5
CLKIN	I	VSS	External clock input terminal (for display/PWM using selectable) Must be connect to VSS when use internal clock mode.	6
VLCD	-	-	Power supply for LCD	7
COM0~COM3	0	OPEN	COMMON output for LCD	8~11
SEG0~SEG22	0	OPEN	SEGMENT output for LCD	12~34
SEG23~SEG26	0	OPEN	SEGMENT output for LCD/GPO	35~38
LED	0	OPEN	LED driver output	39
VSS	-	-	GND	40
EXT-PAD	-	VSS	Substrate	-



IMPORTANT NOTICE

Princeton Technology Corporation (PTC) reserves the right to make corrections, modifications, enhancements, improvements, and other changes to its products and to discontinue any product without notice at any time. PTC cannot assume responsibility for use of any circuitry other than circuitry entirely embodied in a PTC product. No circuit patent licenses are implied.

Princeton Technology Corp. 2F, 233-1, Baociao Road, Sindian Dist., New Taipei City 23145, Taiwan Tel: 886-2-66296288

Fax: 886-2-29174598 http://www.princeton.com.tw